

engineering stability

STABILISING & ALIGNING TABLES PLUS SO MUCH MORE...

E.

(ind)



LETTER FROM THE CEO

At FLAT," we strive to create a great dining experience!

Wobbly and misaligned tables present challenges for foodservice and hospitality businesses every day; they ruin customer experiences, create hygiene issues, waste time, lose operators revenue, and damage brands.

Our multi-award-winning range of FLAT[®] Table Bases and FLAT[®] Equalizers (for existing tables) stabilise and align tables eliminating these challenges forever. Our products are available globally so you can benefit from them wherever you are!

In this catalogue, we're thrilled to be unveiling a number of exciting new product ranges, including pneumatic Height-Adjustable Table Bases, a portfolio of EQ (Equalizers) Table Bases and a range of Specialized Table Bases—and of course, they're all wobble-free!

If you are a Chain, Architect or Designer, Product Specifier, or Manufacturer and cannot find what you need within our core range, our product engineers can assist with merging our technologies with your specialist development requirements.

As our business and product ranges grow, we remain committed to providing customers with best-in-class products that provide outstanding operational benefits and a demonstrable return on your investment (ROI). We're committed to reducing our environmental impact and fulfilling our responsibilities to the communities within which we work.

I hope that you enjoy the catalogue and my team and I look forward to working with you!

Barry Murlell

Barry Mancell | Chief Executive Officer

FLAT[®]: THE MARKET LEADERS

The year was 2004, and FLAT[®] was born; Australian inventor Tony Pike was on to something big as he set out to make wobbly & misaligned tables a thing of the past. Just how big Tony's idea would become escaped imagination as the technology he was about to engineer would soon revolutionise an industry.

Some years later, following extensive investment in R&D and testing, FLAT developed patented, proprietary hydraulic technology to stabilise and align items on uneven surfaces. This 'PAD' technology was initially integrated under a range of FLAT® Table Bases. The PAD incorporates adjusting feet and connects them through a hydraulic system that automatically adjusts and stabilises the table instantly. A series of valves within the PAD lock the feet in place until it is moved and enable users to align adjoining table tops. Today, we manufacture over 40 different styles of AUTO-ADJUST table bases to complement a range of environments and customer requirements.

In 2017, following significant market demand, FLAT[®] Equalizers were launched. Using many of the hydraulic characteristics found in FLAT's PAD technology, FLAT created a retrofit solution for EXISTING (wobbly and misaligned) tables. Equalizers replace a table's existing screw-in feet and stabilise it following a press on the table top.

Today, FLAT Table Bases and FLAT Equalizers are available in over 40 countries and used by some of the world's leading brands. In addition to FLAT's patented table stabilising products, FLAT also sources specialty table bases for customers and provides licensing opportunities for other table base manufacturers to incorporate FLAT technology as an OEM product. FLAT is quickly becoming the single provider for our customers' table base requirements.

TABLE OF CONTENTS

AUTO-ADJUST UR22

3 FLAT History
4 FLAT Global Capabilities
6 Why FLAT?
8 FLAT AUTO-ADJUST Table Bases
26 FLAT Height-Adjustable Table Bases
30 FLAT Equalizers
32 FLAT EQ Table Bases
34 FLAT Specialized Table Bases
36 Custom Options
38 Designers & Specifiers
39 Licensing Our Technology
40 Imperial Table Top Size Guide
44 Metric Table Top Size Guide
47 Index



FLAT[®] | GLOBAL CAPABILITIES



A LOCAL PARTNER, AROUND THE WORLD

At FLAT,[®] we have a knowledgeable team of local professionals in every major market we serve around the world. We understand that every market has its own unique challenges and specific customer expectations. Our team provides relevant and effective market insights and works closely with our global network of FLAT dealers, ensuring that we can meet your requirements wherever you are.



Our company began in the cafés and restaurants of Australia, with an idea that customer experiences needed to be elevated and protected. That same Australian spirit of ingenuity and intrepidity is evident in every product and professional interaction we have around the world.

A GOOD GLOBAL NEIGHBOUR

We believe that maintaining and developing good environmental practices is part of becoming a successful global brand.

Here are just a few examples of the green initiatives that we've invested in for the sake of our planet, and all our neighbours.

MANUFACTURING

- **Reduced CO2 Emissions:** We use electric furnaces, rather than coal-fired furnaces, in all our cast iron manufacturing forges.
- *Reduced Finishing and Material Waste:* Our automated production systems improve quality and reduce waste.
- **Reduced Landfill Impact:** All FLAT casting tools are recyclable after use.
- *Improved Energy Efficiency:* We use lower temperature coating materials that use less energy.

PRODUCTS AND MATERIALS

- **Recyclable:** Our cardboard packaging and strapping is fully recyclable.
- **Sustainable:** FLAT table bases are recyclable, and all parts can be replaced to extend product life.
- **Reduced Carbon Footprint:** Our products are flat packed to maximise shipping efficiency.
- **Eco-Safe:** All PAD and Equalizer (the technologies behind FLAT) materials are inert and environmentally safe.

FLAT products remove thousands of wasted napkins and props wedged under tables each day. This reduces waste and costs for the owner/operator.

PROBLEMS | WOBBLY & MISALIGNED TABLES

WHY FLAT®?

- Only 56% of people would reconsider returning to an establishment where a wobbly table spoiled their experience.*
- 68% of people believe that experiencing a wobbly table would give them a negative impression of an establishment.*



of people believe that sitting at a wobbly table is irritating and distracting.* When you invite guests to your establishment, you're promising an excellent experience. If the first thing they encounter is a wobbly table, the experience is tarnished and that promise is broken from the start. Annoyed customers either have to put up with sloshing drinks and tipping food, or try to stuff napkins or sugar packets under the table legs, or perhaps ask a staff member to fix it, resulting in an awkward and off-putting experience where the staff member may be on a dirty floor with the same hands with which they use to bring out food. Unpleasant experiences like these also often result in negative reviews online, which can hurt your entire brand. Not only is it less likely that those customers will return to your establishment, bad reviews may prevent possible first-time customers from giving you a chance. Having FLAT[®] Table Bases or Equalizers in your locations eliminates many of these problems for your guests, staff, and your bottom line. It's not just a solution for wobbly tables, but an investment in your company's brand experience that pays back several dividends. See how FLAT products can support your customers, brand, and operations, plus impact your bottom line.

YouGov What the world thinks *Information collected from our survey with YouGov of 1,000+ U.S. citizens.



75% of people think that tables propped up by coasters, napkins, sugar packets, etc. look unsightly.*



SAVE TIME & LABOUR COSTS

Having your staff set the table feet before (and during) service, costs you time and money. FLAT will stabilise the table and help you align adjoining tops.



BE MORE HYGIENIC

Ever taken a close look at your tables' feet? Dirt and grime often accumulate there, staff adjust them to stabilise the table, and then serve customers. Avoid contamination issues and be more hygienic.



MAINTAIN YOUR POSITIVE REPUTATION

Dissatisfied customers often take to social media and review websites to complain about ruined experiences caused by wobbly tables. Improve the customer experience with FLAT.



REDUCE BREAKAGE

Every time a glass shatters or plates smash following a fall from a wobbly table, it signifies an increase in your costs. Eliminate breakages and save money.



ELIMINATE CLEANING COSTS

Covering your customers' dry cleaning costs is the least you can do when their suit or dress is ruined by a spillage.



ELIMINATE REPLACEMENTS & REFUNDS

The cost of replacing or refunding ruined meals can add up. Keep your customers happy and your operating costs down.

LE-	

REDUCE SHRINKAGE

75% of people think that tables propped up by coasters, napkins, sugar packets, etc. look unsightly. They damage your brand image, cost you money, and additional waste.



IMPROVE SAFETY

A spill from a hot coffee or a cut from a shattered glass could cause your customers harm and make your business liable to potential litigation. Reduce the risks with FLAT.



RANGE OF SOLUTIONS

With a huge range of self-stabilising table bases and FLAT Equalizers to fix your existing tables, FLAT can be the single source for all your table needs.



CERTIFIED TECHNOLOGIES

Our PAD, Equalizer, and pneumatic technologies have been tested to International Standards for safety, stability, durability, and strength by worldrenowned FIRA International.



Return on Investment Calculator

Wobbly and misaligned tables are a hidden but potentially significant cost to your business. Ask your FLAT representative for a tailored cost-saving calculation. We're confident that our products could significantly reduce your operating costs!**

**Cost is calculated over a 3 year period and indicative only. Calculations may vary per location.

BASES

Innovation. Technology. Stability. Alignment. It's what we bring to the table.

Multi-award-winning FLAT[®] AUTO-ADJUST Table Bases are always on, always working, and always stable—regardless of the situation. Our revolutionary base technology automatically adjusts to the surface below then locks into place. This "World's First" patented technology also allows the user to align multiple table tops together, eliminating problematic table ridges for good.

With over 40 models and designs to suit virtually any environment, application, height, or table top size, we'll have the perfect table solution for you.





AUTOMATIC STABILISATION

FLAT Table Bases stabilise instantly. When the table moves, the feet sense the change and re-adjust automatically.

<u>↓</u>	

ALIGNMENT

FLAT Table Bases help users align adjoining table tops by simply lifting or tilting the table top edges to the required levels.

र्ट्र

DESIGN INTEGRATION

Our technology and table bases are designed to integrate perfectly to ensure maximum performance.



ENGINEERED DURABILITY

All FLAT products are manufactured and qualityassured to the highest standards, resulting in exceptional products that you can depend on.



OUTPERFORMS

Our table bases are capable of adapting to a far greater variety of surface inconsistencies than traditional methods of stabilising tables and deliver superior stability on uneven terrain.



ACCESSIBILITY

A number of our bases provide enhanced accessibility for disabled users and can help operators comply with local legislations.*

*Local disability legislation differs in different regions. Contact us to discuss which product configurations can make you compliant.





Joel Sorinski | Theory, Managing Partner

"When we had wobbly tables in the past, we had our servers help, but for sanitary reasons, we really don't want our servers down on the ground, getting dirty and worrying about a wobbly table. It's just not a good representation of who we are."

KX55

FLAT's most popular base, this versatile and classic design is the smallest X-design base we manufacture. Available at dining and bar height or with our height-adjustable post.



ROD

Thicker structural tension rod to hold base together securely.

TOP PLATE

Superior quality—provides extra strength and stability.

POST

Wider diameter of 76mm/3in for structural support with increased wall thickness.

CAST IRON BASE

High-quality casting.

FLAT® TECHNOLOGY INSTALLED

The base and the technologu are designed in unison to deliver superior performance and longevity.

SPECIFICATIONS

Material/Finish:	Cast Iron/Textured
Base Span:	560mm/22in
Base Spread:	430mm/17in
Post/Column Width:	76mm/3in

DINING HEIGHT

Weight: 9.5kg/20.9lb Max Table Top Size (Square): Max Table Top Size (Round): Max Table Top Weight: Top Plate Size:

BAR HEIGHT

Height: Weight: Weight With Footring: Max Table Top Size (Square): Max Table Top Size (Round): Top Plate Size:

750mm/30in 750mm/30in 16ka/35lb 330mm/13in

1035mm/40.75in 10.8kg/23.7lb 12.6kg/27.8lb 600mm/24in 650mm/26in 330mm/13in

HEIGHT-ADJUSTABLE (PNEUMATIC)

Min-Max Height: Weight: Max Table Top Size (Square): Max Table Top Size (Round): Max Table Top Weight: Top Plate Size:

701-1035mm/27.6-40.75in 12.7kg/27.9lb 600mm/24in 650mm/26in 16kg/35lb 308mm/12in

KX2230

The KX2230 complements the rest of the KX Series bases and is engineered to accommodate rectangular tops. Available in dining and bar heights or with our height-adjustable post.



ROD

Thicker structural tension rod to hold base together securely.

TOP PLATE

Superior quality—provides extra strength and stability.

POST

Wider diameter of 76mm/3in for structural support with increased wall thickness.

CAST IRON BASE

High-quality casting.

FLAT® TECHNOLOGY INSTALLED

The base and the technology are designed in unison to deliver superior performance and longevity.

SPECIFICATIONS

Material/Finish: Base Span: Base Spread: Post/Column Width: Cast Iron/Textured 560x750mm/22x30in 505mm/20in 76mm/3in

DINING HEIGHT

Weight: Top Plate Size: Max Table Top Size: Max Table Top Weight:

BAR HEIGHT

Height: Weight: Weight With Footring: Max Table Top Size (Rectangular): 12kg/26.4lb 330mm/13in 750x900mm/30x36in 16kg/35lb

1035mm/40.75in 13.3kg/29.3lb 15.1kg/33.3lb

600x900mm/24x36in

HEIGHT-ADJUSTABLE (PNEUMATIC)

Min–Max Height: Weight: Max Table Top Size (Rectangular): Max Table Top Weight: Top Plate Size: 701–1035mm/27.6–40.75in 14kg/30.7lb

600x760mm/24x30in 16kg/35lb 308mm/12in

KX30

The workhorse of the industry that accommodates a wide range of table top sizes. Provides great stability at dining or bar height or when coupled with our height-adjustable post.



ROD

Thicker structural tension rod to hold base together securely.

TOP PLATE

Superior quality—provides extra strength and stability.

POST

Wider diameter of 76mm/3in for structural support with increased wall thickness.

CAST IRON BASE

High-quality casting.

FLAT® TECHNOLOGY INSTALLED

The base and the technology are designed in unison to deliver superior performance and longevity.

SPECIFICATIONS

Cast Iron/Textured
760mm/30in
570mm/22in
76mm/3in

DINING HEIGHT

Weight: Top Plate Size: Max Table Top Size (Square): Max Table Top Size (Round): Max Table Top Weight:

11.9kg/26.2lb 330mm/13in 1050mm/42in 1050mm/42in 20kg/44lb

BAR HEIGHT

 Height:
 1035mm/40.7

 Weight:
 13.2kg/29.1lb

 Weight With Footring:
 15kg/33lb

 Max Table Top Size (Square):
 900mm/36in

 Max Table Top Size (Round):
 900mm/36in

20kg/44lb 1035mm/40.75in 13.2kg/29.1lb 15kg/33lb

HEIGHT-ADJUSTABLE (PNEUMATIC)

Min–Max Height:	701-1035mm/27.6-40.75in
Weight:	14.4kg/31.7lb
Max Table Top Size (Square):	760mm/30in
Max Table Top Size (Round):	760mm/30in
Max Table Top Weight:	16kg/35lb
Top Plate Size:	308mm/12in

KX36•

The behemoth—at 36in, this table has the largest span of the range and accommodates larger table tops—ideal for locations catering for groups and families.



ROD

Thicker structural tension rod to hold base together securely.

TOP PLATE

Large reinforced top plate to support larger table tops.

POST Wider diameter of 102mm/4in for additional structural support with increased wall thickness.

CAST IRON BASE

High-quality casting.

FLAT® TECHNOLOGY INSTALLED

The base and the technology are designed in unison to deliver superior performance and longevity.

SPECIFICATIONS

Material/Finish:	Cast Iron/Textured
Base Span:	915mm/36in
Base Spread:	680mm/27in

DINING HEIGHT

- Weight: Top Plate Size: Max Table Top Size (Square): Max Table Top Size (Round): Max Table Top Weight: Post/Column Width:
- 20.3kg/44.6lb 445mm/17in 1200mm/47in 1500mm/60in

25kq/55lb

102mm/4in

BAR HEIGHT

Height: Weight: Max Table Top Size (Square): Max Table Top Size (Round): Post/Column Width: 1035mm/40.75in 21.1kg/46.3lb 1000mm/40in 1200mm/47in 102mm/4in

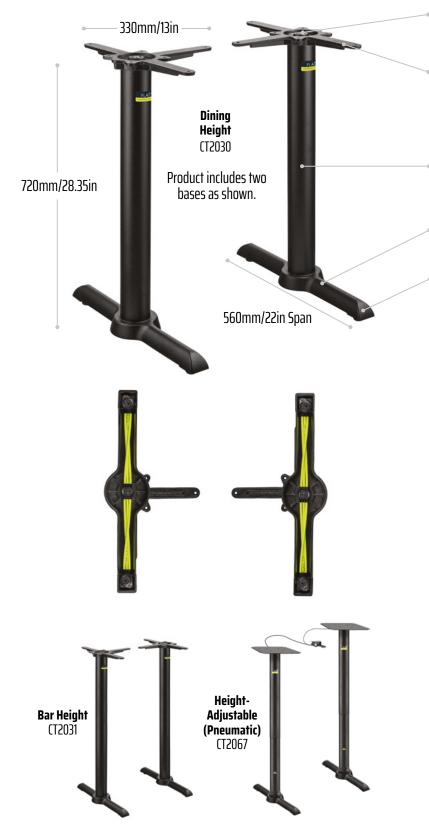
HEIGHT-ADJUSTABLE (PNEUMATIC) Min-Max Height: 701-1035mm/27.6-40.75in

Min-Max Height:701-Weight:18.5Max Table Top Size (Square):915rMax Table Top Size (Round):915rMax Table Top Weight:16kgTop Plate Size:308Post/Column Width:76m

105-10531111/27.8-18.5kg/40.7lb 915mm/36in 915mm/36in 16kg/35lb 308mm/12in 76mm/3in

KT25

Our KT22 bases provide a flexible foundation, ideal for larger rectangular table tops and for tables that cater to customers with accessibility requirements.



ROD

Thicker structural tension rod to hold base together securely.





Superior quality 3-pronged top plate—ideal for creating maximum space underneath the table top and helping to accommodate guests with accessibility requirements.

POST

Wider diameter of 76mm/3in for structural support with increased wall thickness.

CAST IRON BASE

High-quality casting.

FLAT® TECHNOLOGY INSTALLED

The base and the technology are designed in unison to deliver superior performance and longevity.

SPECIFICATIONS

Material/Finish:
Base Span:
Base Spread:
Post/Column Width:

DINING HEIGHT

Weight: Top Plate Size: Max Table Top Weight: Max Table Top Size (Rectangular): 900x2100mm/36x84in

15.8kg/34.7lb (Combined) 330mm/13in 35kq/77lb

Cast Iron/Textured 560mm/22in 128mm/5in 76mm/3in

BAR HEIGHT

Height: Weight: **Top Plate Size:** Max Table Top Size (Rectangular): 750x1800mm/30x70in

1035mm/40.75in 18.3kg/40.2lb (Combined) 330mm/13in

HEIGHT-ADJUSTABLE (PNEUMATIC)

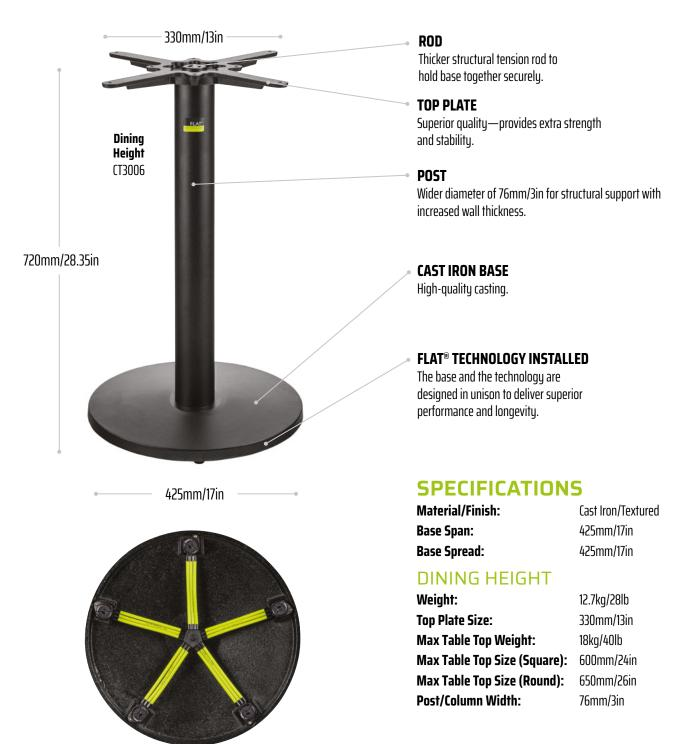
Min–Max Height:
Weight:
Max Table Top Size (Rectangular):
Max Table Top Weight:
Top Plate Size:

701-1035mm/27.6-40.75in 21kg/46.2lb (Combined) 750x1400mm/30x55in 30kg/66lb 308mm/12in



UR17 •

• Our smallest base—ideal for locations using smaller table tops where space is at a premium.



UR22

Our most popular round base, the UR22 is stylish and accommodates a range of tops.



Dining height model also available in stainless steel.

ROD

Thicker structural tension rod to hold base together securely.

TOP PLATE

Superior quality—provides extra strength and stability.

POST

Wider diameter of 76mm/3in for structural support with increased wall thickness.

CAST IRON BASE

High-quality casting.

FLAT® TECHNOLOGY INSTALLED

The base and the technology are designed in unison to deliver superior performance and longevity.

SPECIFICATIONS

Material/Finish:	Cast Iron
Base Span:	550mm/a
Base Spread:	550mm/a

/Textured 22in 22in

DINING HEIGHT

Weiaht: **Top Plate Size:** Max Table Top Size (Square): Max Table Top Size (Round): Max Table Top Weight: Post/Column Width:

20.1kg/44.2lb 330mm/13in 800mm/32in 800mm/32in 18kg/40lb 76mm/3in

BAR HEIGHT

Heiaht: 1035mm/40.75in Weight: 21.4kg/47lb Weight With Footring: 23.2kg/51.2lb Max Table Top Size (Square): 650mm/26in Max Table Top Size (Round): 750mm/30in

HEIGHT-ADJUSTABLE (PNEUMATIC)

Min–Max Height:	720-1054mm/28.3-41.5in
Weight:	21.3kg/46.8lb
Max Table Top Size (Square):	650mm/26in
Max Table Top Size (Round):	750mm/30in
Max Table Top Weight:	16kg/35lb
Top Plate Size:	308mm/12in

UR30 •

Our heaviest base, the UR30 is ideal for larger table tops that require a firm footing.





Bar Height (T3015 Bar Height w/ Footring (T3020 Height-Adjustable (Pneumatic) (T3027 CT3027 ACCESSIBLE

ROD

Thicker structural tension rod to hold base together securely.

TOP PLATE

Superior quality—provides extra strength and stability.

POST

Wider diameter of 102mm/4in for structural support with increased wall thickness.

CAST IRON BASE High-quality casting.

FLAT[®] TECHNOLOGY INSTALLED

The base and the technology are designed in unison to deliver superior performance and longevity.

SPECIFICATIONS

Material/Finish:	Cast Iron/Textured
Base Span:	760mm/30in
Base Spread:	760mm/30in

DINING HEIGHT

 Weight:
 36.1kg/79.4lb

 Top Plate Size:
 330mm/13in

 Max Table Top Size (Square):
 1200mm/47in

 Max Table Top Size (Round):
 1500mm/60in

 Max Table Top Weight:
 25kg/55lb

 Post/Column Width:
 102mm/4in

BAR HEIGHT

Height: Weight: Weight With Footring: Max Table Top Size (Square): Max Table Top Size (Round):

1035mm/40.75in 36.7kg/80.7lb 38.7kg/85.3lb 1000mm/42in 1200mm/47in

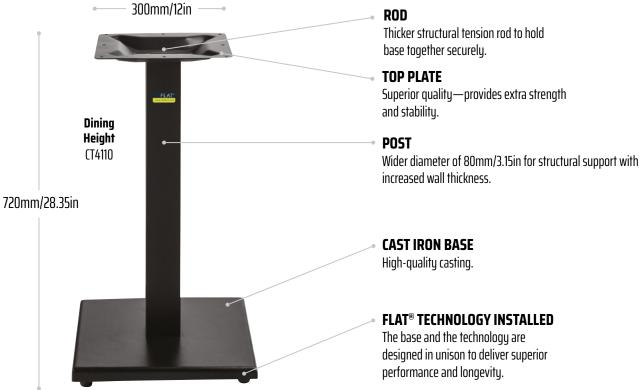
HEIGHT-ADJUSTABLE (PNEUMATIC) Min-Max Height: 720-1054mm/28.3-41.5in

Min–Max Height:	720–1054m
Weight:	37.6kg/82.7
Max Table Top Size (Square):	900mm/36
Max Table Top Size (Round):	900mm/36
Max Table Top Weight:	16kg/35lb
Top Plate Size:	308mm/12i
Post/Column Width:	76mm/3in

37.6kg/82.7lb 900mm/36in 900mm/36in 16kg/35lb 308mm/12in 76mm/3in

GS22

Simple square design to complement most environments accommodating tops up to 30in in size.



565mm/22in Span



Dining height model also available in stainless steel.

SPECIFICATIONS

Material/Finish:	Cast Iron/Textured
Base Span:	565mm/22in
Base Spread:	400mm/15.75in

DINING HEIGHT

Weight:	12.4kg/27.3lb
Top Plate Size:	300mm/12in
Max Table Top Weight:	16kg/35lb
Max Table Top Size (Square):	750mm/30in
Max Table Top Size (Round):	750mm/30in
Post/Column Width:	80mm/3.15in

PX23 •

Our ornate design provides a solid footing for a range of tops. With elegant detailing, this base is available in dining and bar height configurations.





TOP PLATE Superior quality—provides extra strength and stability.

POST Solid, ornate post of 31mm/1.2in–46mm/1.8in diameter provides increased structural support.

CAST IRON BASE High-quality casting.

FLAT® TECHNOLOGY INSTALLED The base and the technology are designed in unison to deliver superior performance and longevity.

SPECIFICATIONS

Material/Finish: Base Span: Base Spread: Cast Iron/Textured 574mm/22.6in 432mm/17.0in

DINING HEIGHT

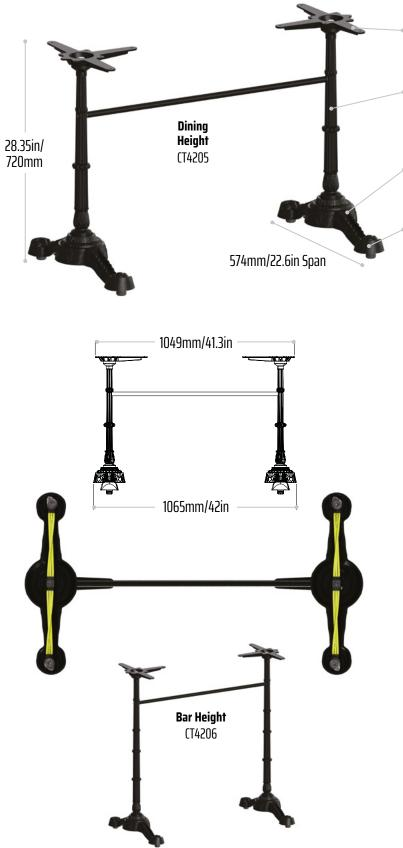
Weight: Top Plate Size: Max Table Top Size (Square): Max Table Top Size (Round): Max Table Top Weight: Post/Column Width:

20.1kg/44.2lb 290mm/11.4in 750mm/30in 800mm/32in 20kg/44lb 31–46mm/1.2–1.8in

BAR HEIGHT

Height:	1035mm/40.75in
Weight:	23.4kg/51.5lb
Max Table Top Size (Square):	600mm/24in
Max Table Top Size (Round):	650mm/26in

Complements the PX table bases and allows restaurants to cater for groups seated around a rectangular table top. A lovely ornate design that suits a range of environments.



TOP PLATE

Superior quality—provides extra strength and stability.



POST

Solid, ornate post of 31–46mm/1.2–1.8in diameter provides increased structural support.

CAST IRON BASE

High-quality casting.

FLAT® TECHNOLOGY INSTALLED

The base and the technology are designed in unison to deliver superior performance and longevity.

SPECIFICATIONS

Material/Finish:	Cast Iron/Textured
Base Span:	574mm/22.6in
Base Spread:	165mm/6.5in

DINING HEIGHT

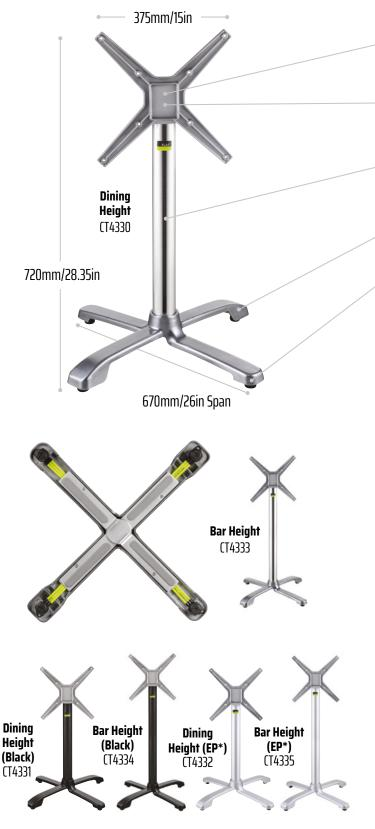
Weight:	24kg/52.8lb
(With connection bar)	24.6kg/54.2lb
Top Plate Size:	290mm/11.4in
Max Table Top Size (Rectangular): (Without connection bar)	900x2100mm/36x84in
Max Table Top Size (Rectangular): With connection bar)	900x1400mm/36x55in
Max Table Top Weight:	35kg/77lb
Post/Column Width:	31-46mm/1.2-1.8in

BAR HEIGHT

Height:	1035mm/40.75in
Weight:	28kg/61.6lb
(With connection bar)	28.6kg/63.1lb
Max Table Top Size (Rectangular): (Without connection bar)	750x1800mm/30x70in
Max Table Top Size (Rectangular): (With connection bar)	750x1200mm/30x47in

SX26 •

A great solution for indoor or outdoor use. Available in a polished, black, or EP* grey finish. Lightweight and easily maneuverable, these bases stack together when service has finished to clear the area. Available in dining and bar heights.



*Our EP (Extra Protection) coating is ideal for outdoor and coastal areas where atmospheric conditions can corrode bases.

FLIP TOP PLATE

Superior quality top plate—allows stacking of multiple tables for efficient storage.

ROD

Thicker structural tension rod to hold base together securely.

POST

Wider diameter of 65mm/2.56in for structural support with increased wall thickness.

ALUMINIUM BASE

High-quality casting.

FLAT[®] TECHNOLOGY INSTALLED

The base and the technology are designed in unison to deliver superior performance and longevity.

SPECIFICATIONS

Material/Finish:

Base Span: Base Spread:

DINING HEIGHT

Weight:

Top Plate Size: Max Table Top Size (Square): Max Table Top Size (Round): Max Table Top Weight: Post/Column Width:

BAR HEIGHT

Height: Weight:

Max Table Top Size (Square): Max Table Top Size (Round): Max Table Top Weight: Polished Aluminium, EP* Grey, or Black Powder Coat 670mm/26in 476mm/18.75in

5.2kg/11.5lb (6.4kg/14.1lb incl optional weight) 375mm/15in 800mm/32in 800mm/32in 10kg/22lb 65mm/2.56in

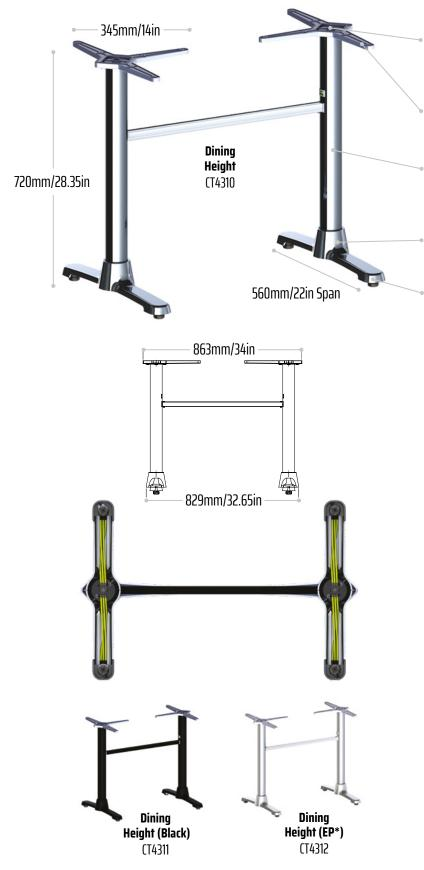
1035mm/40.75in 6.4kg/14.1lb 7.6kg/16.8lb (incl weight) 650mm/26in 750mm/30in 8kg/17.5lb

WARNING: Exceeding maximum recommended table top size and weight will reduce functionality and performance of the technology.



COMING F22 SOON

The ST22 line has been designed as a complement to the popular SX series with similar styling and construction. Available in polished, black, and EP* (grey) finishes.



ROD

Thicker structural tension rod to hold base together securely.

TOP PLATE

Thicker structural tension rod to hold base together securely.

POST

Wider diameter of 65mm/2.56in for structural support with increased wall thickness.

ALUMINIUM BASE

High-guality casting.

FLAT® TECHNOLOGY INSTALLED The base and the technology are designed in unison to deliver superior performance and longevity.

SPECIFICATIONS

Material/Finish:

Polished Aluminium, EP* Grey, or Black Powder Coat 560mm/22in 105mm/4.2in

Base Span: Base Spread:

DINING HEIGHT

Weight:

Top Plate Size: Max Table Top Weight: Max Table Top Size (Rectangular): 900x1400mm/36x55in Post/Column Width:

5.9kg/13lb (8.2kg/18.1lb incl optional weights) 345mm/14in 17kg/37.5lb 65mm/2.56in

WARNING: Exceeding maximum recommended table top size and weight will reduce functionality and performance of the technology.

Final designs may vary from those shown. Specifications subject to change.

*Our EP (Extra Protection) coating is ideal for outdoor and coastal areas where atmospheric conditions can corrode bases.



The ST22 is also available in a flip-top version, ideal for concepts in need of more indoor and outdoor dining versatility and storage solutions.

FLIP TOP PLATE

Superior quality top plate—allows stacking of multiple tables for efficient storage.

ROD

Thicker structural tension rod to hold base together securely.

POST

Wider diameter of 65mm/2.56in for structural support with increased wall thickness.

ALUMINIUM BASE

High-quality casting . Our stackable design provides an efficient storage solution.

FLAT® TECHNOLOGY INSTALLED The base and the technology are designed in unison to deliver superior performance and longevity.

SPECIFICATIONS

Material/Finish: Base Span:

Base Spread:

Polished Aluminium, EP* Grey, or Black Powder Coat 560mm/22in 105mm/4.2in

DINING HEIGHT

Weight:

Top Plate Size: Max Table Top Weight: Max Table Top Size (Rectangular): Post/Column Width:

7kg/15.4lb (9.3kg/20.5lb incl optional weights) 345mm/14in 14kg/31lb 800x1200mm/32x47in 65mm/2.56in

WARNING: Exceeding maximum recommended table top size and weight will reduce functionality and performance of the technology.

Final designs may vary from those shown. Specifications subject to change.

*Our EP (Extra Protection) coating is ideal for outdoor and coastal areas where atmospheric conditions can corrode bases.

NEW

YOU DESERVE **A RAISE**


From standard seating at lunch, bar-height for late-night, brunch buffets, or anything in between, your business can now be flexible enough for all customers and functions with the press of a lever.



Convenient and easily adjustable, FLAT's heightadjustable tables combine one of our FLAT[®] Table Bases with our adjustable pneumatic post. Once installed, our pneumatic post rises or lowers with the press of a lever and the assistance of the server. Our height-adjustable tables provide restaurants and facilities with the ability to adapt to any need and provide a simple and convenient way to cater at dining, counter or bar height—and anywhere in between. Our height-adjustable tables help operators to cater for customers with accessibility requirements and adhere with local legislation (such as ADA compliance in the USA).

Having height-adjustable table bases means you no longer need tables of varying heights for different applications, which take up storage space and your budget. As with all of our precisely engineered products, you'll be confident knowing that your tables are stable, aligned, and doing what they should being the centerpiece of a memorable experience.







ADJUSTABLE HEIGHT

Transform your dining height tables to bar height, or anything in between with the simple press of a lever.



SAVE MONEY

Many businesses stock two sets of tables, bringing bar height tables out for late-night crowds. Eliminate the extra table costs and take back storage space using our height-adjustable tables.



SAVE TIME

Time spent switching out tables for late-night festivities, re-arranging for buffets, or trying to find tables for those with accessibility requirements is cut dramatically.



ACCESSIBILITY

Easily accommodate guests in wheelchairs, or with other accessibility requirements with a simple adjustment.





STABILISATION

Gain all the benefits of having FLAT[®] technology under the table, providing a stable footing.



ALIGNMENT Perfectly align your tables at whatever he


Perfectly align your tables at whatever height suits you and your guests.

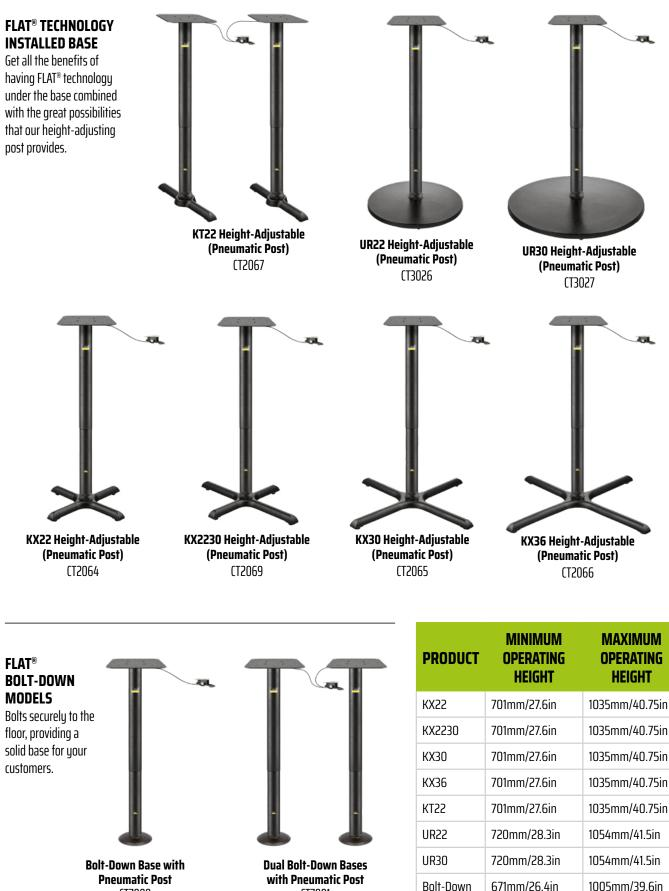




Easily adjust tables to accommodate those with accessibility requirements.







CT7000

with Pneumatic Post CT7001

FLAT® EQUALIZERS | RETROFIT STABILISERS

MAKE YOUR EXISTING TABLES STABLE

Stop wasting time and money with your existing tables. It's time to equalize!

FLAT[®] Equalizers are an ideal match for operators wanting to stabilise and align their existing tables in a cost-effective manner. Equalizers replace a table's existing screw-in feet and stabilise the table with a gentle press on the table top. Available in metric and imperial thread sizes to fit most common commercial table bases, Equalizers are a convenient



Fix your existing, wobbly indoor or outdoor tables in minutes by installing Equalizers.

solution. Equalizers encapsulate many of the hydraulic features that FLAT[®] AUTO-ADJUST Table Bases offer. Once installed, following a press on the table top, Equalizers will adjust to the surface and lock in place—stabilising the table. Problem solved! Using Equalizers, operators can have their defective tables fixed in a matter of minutes.





Equalizers assist users in aligning their adjoining table tops. Simply push down or lift the table top edges to the required levels.



DESIGN INTEGRATION

Available in six different thread sizes to integrate with the majority of commercial table bases with screw-in feet.



ENGINEERED DURABILITY Exceed international standards

(BS EN 581-1:2006 & BS EN 581-3:2017) for safety, stability, durability, and strength.



OUICKLY INSTALLED

Easily replace your table's existing screw-in feet in seconds.



table-stabilising Equalizers.



THREAD SIZE GUIDE

Use this guide to determine your table's thread size.



(GENERALLY USED IN THE USA)








M10

1/4in-20 Most common size in the USA







M6



M8 Most common size outside the USA

Vinch

1 cm

PRODUCT CODE	PRODUCT	
FRB1003A01	FLAT Equalizers 1/4in (4)	
FRB1005A01	FLAT Equalizers 3/8in (4)	
FRB1004A01	FLAT Equalizers 5/16in (4)	
FRB1000A01	FLAT Equalizers M10 (4)	
FRB1001A01	FLAT Equalizers M6 (4)	
FRB1002A01	FLAT Equalizers M8 (4)	



Bradd O'Brien | Howl at the Moon, President

"Our tables take a beating on a night-to-night basis. With the old levelers, the more the tables moved, the bigger the problem became. We've solved that now with FLAT[®]. You just move them around, you press down, and you're done. The cost is next to nothing with the benefits you get."

TABLE BASES | EQ TABLE BASES





FLAT[®] now offers standard table bases pre-installed with FLAT[®] Equalizers!

Our EQ Table Bases feature some of the industry's most popular base designs, and coupled with our award-winning FLAT[®] Equalizers, these bases are solid, cost-effective, and ready to improve your operations in an instant.

Simply press on the table top to create a convenient and stable foundation for your customers.



TABLE BASES | EQ TABLE BASES



Designs may vary from those shown. Specifications subject to change.



Vicki Nussbaum | Tom+Chee, Owner/Operator

"The wobbly tables were a nuisance for the customers and the staff. People would stick everything under the sun under the tables to balance them out. If I could describe FLAT[®] Equalizers in one word, I would say they're 'Priceless'."

34

SPECIALIZED TABLE BASES | CANTILEVER & BOLT-DOWN

IT'S OK TO GET **ATTACHED**

For a more permanent and secure table solution, consider a wall-mounted cantilever base or a bolt-down post base.

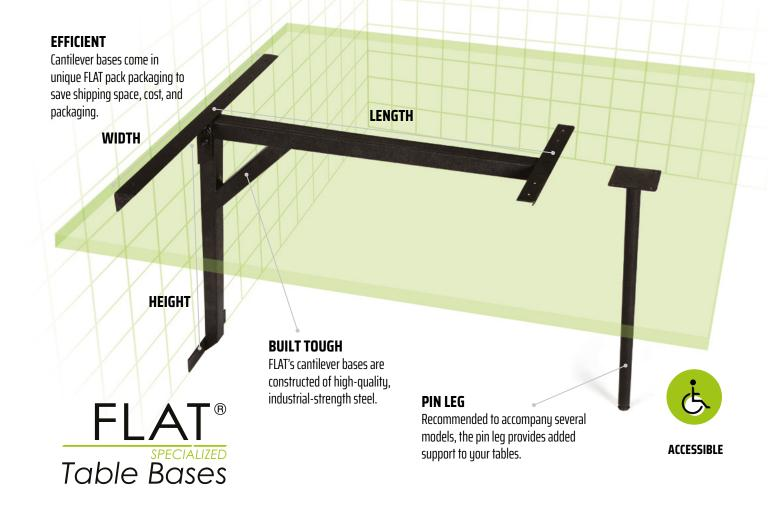
While we're famous for our products featuring stabilising technology, we can do a lot more than that. When our customers told us that they need different table options to support their varying concepts, we listened. Our cantilever and boltdown bases provide stable dining options with the quality that you would expect from FLAT[®].

NEW

Unlike other products in the market, our cantilever bases have been designed to be flat-packed, saving our customers shipping space and cost as well as reducing packaging.

Our bolt-down base is also available with our height-adjustable post to provide great flexibility to locations with fixed dining arrangements. Both sets of bases provide the ability to cater for customers with accessibility requirements.

Why not let us be your table base provider of choice and let us know what we can do for you?



SPECIALIZED TABLE BASES | CANTILEVER & BOLT-DOWN

PRODUCT CODE	PRODUCT	DIMENSIONS	WEIGHT	MAX TABLE TOP SIZE
CL2036281A	Cantilever Table Base (20in x 36in)	W: 510mm/20in L: 900mm/36in H: 707mm/28in	6.3kg/13.9lb	800x1200mm/32x48in (pin leg recommended)*
CL2626281A	Cantilever Table Base (26in x 26in)	W: 660mm/26in L: 646mm/26in H: 707mm/28in	6.3kg/13.9lb	965x965mm/38x38in*
CL2636281A	Cantilever Table Base (26in x 36in)	W: 660mm/26in L: 900mm/36in H: 707mm/28in	7kg/15.4lb	965x1200mm/38x48in (pin leg recommended)*
CL2642281A	Cantilever Table Base (26in x 42in)	W: 660mm/26in L: 1053mm/42in H: 707mm/28in	7.35kg/16.2lb	965x1370mm/38x54in (pin leg recommended)*
PL2802A	Pin Leg, Dining Height	H: 711mm/28in (Can be extended by 25mm/1in using the adjustable foot)	1.2kg/2.6lb	(As above)
PL4002A	Pin Leg, Bar Height	H: 1016mm/40in (Can be extended by 25mm/1in using the adjustable foot)	2.3kg/5.1lb	(As above)
BD2802A	Bolt-Down Base	H: 711mm/28in Post/Column Width: 76mm/3in	4.4kg/9.7lb	750x50mm/30x30in or 750mm/30in round top*
CT7000	Bolt-Down Base with Pneumatic Post	H: 671mm/26.4in- 1005mm/39.6in	8kg/17.6lb	750x750mm/30x30in or 750mm/30in round top* Max Recommended Weight: 16kg/35lbs
CT7001	Dual (2) Bolt-Down Bases with Pneumatic Posts	H: 671mm/26.4in- 1005mm/39.6in	16kg/35.2lb	1400x800mm/55x32in* Max Recommended Weight: 30kg/66lbs

*WARNING: Exceeding the maximum recommended table top size and/or weights and not utilising the pin leg (where recommended) could reduce the functionality and performance of the technology or table.

FLAT[®] BOLT-DOWN Models

Ideal for locations with fixed seating arrangements. Bolt these bases into the floor for a stable footing. Combine multiple bases for larger table tops and creating compliant seating arrangements for customers with accessibility requirements.

All cantilever and bolt down bases are made from steel and are protected with a black, textured powder coat.

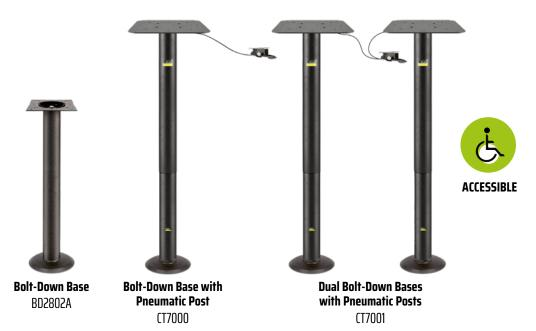


TABLE BASES | CUSTOM COLOURS & MATERIALS

ALL THIS AND LOOKS TOO

If you need to suit a particular style or environment, we're confident that you'll find the perfect FLAT[®] Table Base. With over 40 different styles, colours, and materials available, you don't have to sacrifice looks to enjoy the benefits of FLAT.[®] We have materials designed to endure the elements outdoor, or any indoor setting. Our tables can perfectly compliment authentic features such as wooden floors or exposed beams, and let you utilise indoor and outdoor areas with uneven surfaces that might otherwise be unused.

Cast Iron Aluminium | Black Finish Our range of cast iron table bases have a black, textured Our black powder coated aluminum bases are clean finish to complement the base. Custom coloring is looking and lightweight. An ideal option for users that available for all bases subject to minimum quantities and require an elegant base for indoor or outdoor use. RAL/Pantone® codes being provided. Aluminium | Polished Finish Aluminium | EP (Extra Protection) Our range of aluminum table bases boast smooth Our EP finish is an ideal option for outdoor and coastal finishes. The standard finish benefits from polished locations where atmospheric conditions can corrode aluminum and is complemented by a protective, bases. This smooth, grey, sophisticated finish provides transparent lacquer. added protection from extreme weathering.



Custom-coloured bases can support your brand's identity, complement your design and distinguish you in the market.

We provide custom-coloured bases to a number of leading brands that require that injection of personality whilst maintaining all the great benefits that FLAT[®] table bases offer. FLAT offers this exciting customisation option to customers subject to being provided with the required Pantone[®]/RAL colour code.

Costs can vary subject to quantity, production, and shipping costs. Contact your local FLAT representative for a custom-colour quotation and lead times.



Nick Sorise | Parker Restaurant Group, Director of Restaurant Openings "We don't have issues with spillages and breakages from wobbly tables [with FLAT]. It's a non-issue for us. No matter where we open dining space—and on whatever surface we want to showcase—I don't have to worry about the tables."

TABLE BASES | DESIGNERS & SPECIFIERS

SUPERIOR By Design

We know well that details are important, so we're here to help you fulfill your vision by making design easy.

There's nothing worse for architects, designers, and specifiers than attending the grand opening of their most recent concept and finding that the tables wobble and don't align. This can destroy an otherwise impressive design experience and makes visitors think 'what else could be wrong?'.

It's not just the opening night where these issues impact business, but every day. The management, wait staff, and patrons have to deal with those pesky tables ruining the experience, creating frustration, complaints, discomfort, comped drinks and meals and inevitably unsightly napkins and corks propping up the tables. Alternatively, specifiers of FLAT[®] products can be the heroes! Not only do our products create an outstanding experience and potential reductions in operating costs, they encourage creative design—providing the customer the look and feel that they desire. Use reclaimed feature flooring that may have authentic bumps or grooves and utilise uneven indoor and outdoor areas worry-free to maximise covers.

Satisfy your needs by choosing from a huge range of our self-stabilising table bases. Can't find the selfstabilising base you want? Ask us about our custom colour coatings, custom base design options or simply add FLAT Equalizers to an alternative base of your choice to stop the wobbles and align adjoining tables.

We have a wealth of resources available to feature in your next design. Contact us to download our latest CAD or 3D files, request a sample, or even a product demonstration.



FLAT® | LICENSING OUR TECHNOLOGY

CREATIVE LICENSE

Enjoy the benefits of FLAT's technology in your table designs.

Licensing our patented technology provides designers and manufacturers the flexibility to create unique table bases (and other products) to suit their customers' needs. By incorporating our technology into their designs, licensees can enhance their product and customer value exponentially.

Our licensees can control their product design from start to finish (should they wish to), fully supported by our expert engineering team to ensure successful integration and functionality. Our PAD and Equalizer technologies can be incorporated into a range of products and a variety of materials—including metal, wood and plastic and be used in indoor or outdoor environments. Following the agreed product development, testing and sign-off cycles, licensees launch as either a white



label or co-branded product. FLAT supplies the technology to the licensee as an OEM component for the duration of the partnership.

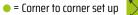


The British manufacturer of choice.

Simon Brennan | Carlick Contract Furniture, Natl. Sales Manager "Adding FLAT's PAD technology to our wooden table base immediately differentiates our products in a busy marketplace. Our technical teams worked closely together, and the result immediately added value to our product and customer offering."

TABLE BASES | IMPERIAL TABLE TOP SIZE GUIDE

										D	INI	NG H	IEIGH	T BAS	SES								
PROPUET			R	OUNI	D				S	QUAF	RE						R	ECTANG	LE				
PRODUCT Table Top Sizes Table Top Weight	24in	30in	36in	42in	48in	52in	60in	24in	30in	32in	36in	42in	24x30in	24x42in	24x48in	30x42in	30x46in	30x48in	30x60in	30x72in	36x48in	36x60in	36x72in
AUTO-ADJUST KX22 Max Square: 30in Max Round: 30in Max: 35lb	•	•						•	•				•										
AUTO-ADJUST KX2230 Max Rectangular: 30x36in Max: 35lb													•										
AUTO-ADJUST KX30 Max Square: 42in Max Round: 42in Max: 44lb		•	•	•				•	•	•	•	•	•	•		•							
AUTO-ADJUST KX36 Max Square: 47in Max Round: 60in Max: 55lb			•	•	•	•	•		•	•	•	•				•	•						
AUTO-ADJUST KT22 Max Rectangular: 36x84in Max: 77lb											•			•	•	•	•	•	•	•	•	•	•
AUTO-ADJUST UR17 Max Square: 24in Max Round: 26in Max: 40lb	•							•															
AUTO-ADJUST UR22 Max Square: 32in Max Round: 32in Max: 40lb	•	•						•	•	•			•										
AUTO-ADJUST UR30 Max Square: 47in Max Round: 60in Max: 55lb		•	•	•	•	•	•		•	•	•	•				•	•						
AUTO-ADJUST GS22 Max Square: 30in Max Round: 30in Max: 35lb	•	•						•	•				•										
AUTO-ADJUST PX23 Max Square: 30in Max Round: 32in Max: 44lb	•	•						•	•				•										
AUTO-ADJUST PT23 Min Length: 42.1in Max Rectangular: 36x55in Max: 77lb														•	•	•	•	•			٠		
AUTO-ADJUST SX26 Max Square: 32in Max Round: 32in Max: 22lb		•						•	•	•			•										
AUTO-ADJUST ST22 Min Length: 34.3in Max Rectangular: 36x55in Max: 37.5lb														•	•	•	•	•			•		
AUTO-ADJUST ST22 Flip-Top Min Length: 42.9in Max Rectangular: 32x47in Max: 31lb																	•						



											BA	R H	EIGHT	BASI	ES								
PRODUCT			F	ROUN	D				S	QUAR	RE						R	ECTANG	LE				
Table Top Sizes	24in	30in	36in	42in	48in	52in	60in	24in	30in	32in	36in	42in	24x30in	24x42in	24x48in	30x42in	30x46in	30x48in	30x60in	30x72in	36x48in	36x60in	36x72in
AUTO-ADJUST KX22 Max Square: 24in Max Round: 26in	•							•															
AUTO-ADJUST KX2230 Max Rectangular: 24x36in													•										
AUTO-ADJUST KX30 Max Square: 36in Max Round: 36in		•	•					•	•	•	•		•										
AUTO-ADJUST KX36 Max Square: 40in Max Round: 47in			•	•							•												
AUTO-ADJUST KT22 Max Rectangular: 30x70in															•	•	•	•	•				
AUTO-ADJUST UR22 Max Square: 26in Max Round: 30in	•	•						•															
AUTO-ADJUST UR30 Max Square: 42in Max Round: 47in			•	•	•				•	•	•	•				•							
AUTO-ADJUST PX23 Max Square: 24in Max Round: 26in	•							•															
AUTO-ADJUST PT23 Min Length: 42.1in Max Rectangular: 30x47in																•	•						
AUTO-ADJUST SX26 Max Square: 26in Max Round: 30in		•						•															

											E	Q TA	BLE	BASES	5								
PRODUCT			F	ROUN	D				S	QUAF	RE						R	ECTANG	LE				
Table Top Sizes Table Top Weight	24in	30in	36in	42in	48in	52in	60in	24in	30in	32in	36in	42in	24x30in	24x42in	24x48in	30x42in	30x46in	30x48in	30x60in	30x72in	36x48in	36x60in	36x72in
FLAT KX22 EQ Max Square: 30in Max Round: 30in Max: 35lb	•	•						•	•				٠										
FLAT KX2230 EQ Max Rectangular: 30x36in Max: 35lb													•										
FLAT KX30 EQ Max Square: 42in Max Round: 42in Max: 44lb		•	•	•				•	•	•	•	•	•	•		•							
FLAT KX36 EQ Max Square: 47in Max Round: 60in Max: 55lb			•	•	•	•	•		•	•	•	•				•	•						
FLAT KT22 EQ Max Rectangular: 36x84in Max: 77lb											•			•	•	•	•	•	•	•	•	•	•



TABLE BASES | IMPERIAL TABLE TOP SIZE GUIDE

							н	IEIG	нт	AD	JUS	ТАВ	BLE TA	BLES	(PNE	UMAT	'IC)						
PRODUCT			F	ROUN	D				S	QUAI	RE						R	ECTANG	LE				
Table Top Sizes Table Top Weight	24in	30in	36in	42in	48in	52in	60in	24in	30in	32in	36in	42in	24x30in	24x42in	24x48in	30x42in	30x46in	30x48in	30x60in	30x72in	36x48in	36x60in	36x72in
AUTO-ADJUST KX22 Max Square: 24in Max Round: 26in Max: 35lb	•							•															
AUTO-ADJUST KX2230 Max Rectangular: 24x30in Max: 35lb													•										
AUTO-ADJUST KX30 Max Square: 30in Max Round: 30in Max: 35lb		•						•	•				•										
AUTO-ADJUST KX36 Max Square: 36in Max Round: 36in Max: 35lb			•	•					•	•	•												
AUTO-ADJUST KT22 Max Rectangular: 30x55in Max: 66lb															•	•	•	•					
AUTO-ADJUST UR22 Max Square: 26in Max Round: 30in Max: 35lb	•	•						•															
AUTO-ADJUST UR30 Max Square: 36in Max Round: 36in Max: 35lb		•	•						•	•	•												
Bolt-Down Single Post Max Square: 30in Max Round: 30in Max: 35lb	•	•						•	•				•										
Dual Bolt-Down Bases Max Rectangular: 32x55in Max: 66lb															•	•	•	•					

											SPE	CIA	LIZE) BAS	ES								
DDDUGT			F	ROUN	D				S	QUAR	8E						R	ECTANG	LE				
PRODUCT Table Top Sizes	24in	30in	36in	42in	48in	52in	60in	24in	30in	32in	36in	42in	24x30in	24x42in	24x48in	30x42in	30x46in	30x48in	30x60in	30x72in	36x48in	36x60in	36x72in
Cantilever 20x36in (Pin Leg Recommended) Max Rectangular: 32x48in														•	•	•	•	•					
Cantilever 26x26in Max Rectangular: 38x38in									•	•	•												
Cantilever 26x36in (Pin Leg Recommended) Max Rectangular: 38x48in											•					•	•	•			•		
Cantilever 26x42in (Pin Leg Recommended) Max Rectangular: 38x54in																•	•	•			•		
Bolt-Down Max Square: 30in Max Round: 30in	•	•						•	•				•										

Corner to corner set up





Adam Rinella | Burger Lounge, VP of Development

"The guest experience is paramount at Burger Lounge. FLAT[®] Table Bases support this core value and have become an essential part of how we model our locations."

TABLE BASES | METRIC TABLE TOP SIZE GUIDE

								DI	NIN	G HEI	IGHT	BAS	ES										
PRODUCT				ROUN	D (mm))				SQUAR	E (mm)					RECT	ANGLE	(mm)				
Table Top Sizes Table Top Weight	600	700	800	900	1000	1050	1200	1500	600	700	800	900	420x 560	700x 500	700x 600	800x 600	840x 560	1000x 600	1110x 700	1200x 700	1200x 800	1400x 800	1600x 900
AUTO-ADJUST KX22 Max Square: 750mm Max Round: 750mm Max: 16kg	•	•							•	•				•	•								
AUTO-ADJUST KX2230 Max Rectangular: 750x900mm Max: 16kg																•	•						
AUTO-ADJUST KX30 Max Square: 750mm Max Round: 750mm Max: 16kg			•	•	•	•			•	•	•	•			•	•	•	•					
AUTO-ADJUST KX36 Max Square: 1200mm Max Round: 1550mm Max: 25kg					•	•	•	•		•	•	•							•	•	•		
AUTO-ADJUST KT22 Max Rectangular: 900x2100mm Max: 35kg																			•	•	•	•	•
AUTO-ADJUST UR17 Max Square: 600mm Max Round: 650mm Max: 18kg	•								•														
AUTO-ADJUST UR22 Max Square: 800mm Max Round: 800mm Max: 18kg	•	•	•						•	•	•				•	•							
AUTO-ADJUST UR30 Max Square: 1200mm Max Round: 1500mm Max: 25kg			•	•	•	•	•	•			•	•									•		
AUTO-ADJUST GS22 Max Square: 750mm Max Round: 750mm Max: 16kg	•	•							•	•			•	•	•								
AUTO-ADJUST PX23 Max Square: 750mm Max Round: 800mm Max: 20kg	•	•	•						•	•				•	•								
AUTO-ADJUST PT23 Min Length: 1070mm Max Rectangular: 900x1400mm Max: 35kg																			•	•	•	•	
AUTO-ADJUST SX26 Max Square: 800mm Max Round: 800mm Max: 10kg		•	•						•	•	•			•	•	•							
AUTO-ADJUST ST22 Min Length: 870mm Max Rectangular: 900x1400mm Max: 17kg																		•	•	•	•	•	
AUTO-ADJUST ST22 Flip-Top Min Length: 1090mm Max Rectangular: 800x1200mm Max: 14kg																			•	•	•		



								E	BAR	HEIG	НТ В	BASE	S										
PRODUCT				ROUN	D (mm))				SQUAR	E (mm)					RECT	ANGLE	(mm)				
Table Top Sizes	600	700	800	900	1000	1050	1200	1500	600	700	800	900	420x 560	700x 500	700x 600	800x 600	840x 560	1000x 600	1110x 700	1200x 700	1200x 800	1400x 800	1600x 900
AUTO-ADJUST KX22 Max Square: 600mm Max Round: 650mm	•								•														
AUTO-ADJUST KX2230 Max Rectangular: 600x900mm																•	•						
AUTO-ADJUST KX30 Max Square: 900mm Max Round: 900mm			•	•	•	•			•	•	•	•				•							
AUTO-ADJUST KX36 Max Square: 1000mm Max Round: 1200mm					•	•	•				•	•											
AUTO-ADJUST KT22 Max Rectangular: 750x1800mm																		•	•	•			
AUTO-ADJUST UR22 Max Square: 650mm Max Round: 750mm	•	•							•														
AUTO-ADJUST UR30 Max Square: 1000mm Max Round: 1200mm			•	•	•	•	•				•	•					•						
AUTO-ADJUST PX23 Max Square: 600mm Max Round: 650mm	•								•														
AUTO-ADJUST PT23 Min Length: 1070mm Max Rectangular: 750x1200mm																			•	•			
AUTO-ADJUST SX26 Max Square: 650mm Max Round: 750mm		•							•														

									EQ '	TABL	E BA	SES											
PRODUCT				ROUN	D (mm))			9	SQUAR	E (mm)					RECT	ANGLE	(mm)				
Table Top Sizes Table Top Weight	600	700	800	900	1000	1050	1200	1500	600	700	800	900	420x 560	700x 500	700x 600	800x 600	840x 560	1000x 600	1110x 700	1200x 700	1200x 800	1400x 800	1600x 900
FLAT KX22 EQ Max Square: 750mm Max Round: 750mm Max: 16kg	•	•							•	•				•	•								
FLAT KX2230 EQ Max Rectangular: 750x900mm Max: 16kg																•	•						
FLAT KX30 EQ Max Square: 1050mm Max Round: 1050mm Max: 20kg			•	•	•	•			•	•	•	•			•	•	•	•					
FLAT KX36 EQ Max Square: 1200mm Max Round: 1500mm Max: 25kg					•	•	•	•		•	•	•							•	•	•		
FLAT KT22 EQ Max Rectangular: 900x2100mm Max: 35kg																			•	•	•	•	•

= Corner to corner set up



TABLE BASES | METRIC TABLE TOP SIZE GUIDE

						HEI	GHT	ADJ	USTA	BLE	ТАВ	LES	(PNE	UMA	TIC)								
PRODUCT				ROUN	D (mm))			:	SQUAR	E (mm)					RECT	ANGLE	(mm)				
Table Top Sizes Table Top Weight	600	700	800	900	1000	1050	1200	1500	600	700	800	900	420x 560	700x 500	700x 600	750x 600	840x 560	1000x 600	1110x 700	1200x 700	1200x 800	1400x 800	1600x 900
AUTO-ADJUST KX22 Max Square: 600mm Max Round: 650mm Max: 16kg	•								•														
AUTO-ADJUST KX2230 Max Rectangular: 600x760mm Max: 16kg																•							
AUTO-ADJUST KX30 Max Square: 760mm Max Round: 760mm Max: 16kg									•	•						•							
AUTO-ADJUST KX36 Max Square: 915mm Max Round: 915mm Max: 16kg				•						•	•	•											
AUTO-ADJUST KT22 Max Rectangular: 750x1400mm Max: 30kg																		•	•	•			
AUTO-ADJUST UR22 Max Square: 650mm Max Round: 750mm Max: 16kg	•	•							•														
AUTO-ADJUST UR30 Max Square: 900mm Max Round: 900mm Max: 16kg			•	•							•	•											
Bolt-Down Single Post Max Square: 750mm Max Round: 750mm Max: 16kg	•	•							•	•			•	•	•								
Dual Bolt-Down Bases Max Rectangular: 800x1400mm Max: 30kg																		•	•	•	•	•	

								S	PEC	IALIZ	ZED E	BASE	S										
PRODUCT			l	ROUNI	D (mm)			9	5QUAR	E (mm)					RECT	ANGLE	(mm)				
PRODUCT Table Top Sizes	600	700	800	900	1000	1050	1200	1500	600	700	800	900	420x 560	700x 500	700x 600	800x 600	840x 560	1000x 600	1110x 700	1200x 700	1200x 800	1400x 800	1600x 900
Cantilever 20x36in (Pin Leg Recommended) Max Rectangular: 800x1200mm											•							•	•	•	•		
Cantilever 26x26in Max Square: 965mm										•	•	•											
Cantilever 26x36in (Pin Leg Recommended) Max Rectangular: 965x1200mm																			•	•	•		
Cantilever 26x42in (Pin Leg Recommended) Max Rectangular: 965x1370mm																			•	•	•		
Bolt-Down Max Square: 750mm Max Round: 750mm	•	•							•	•			•	•	•								

= Corner to corner set up

PRODUCT INDEX

AUTO-ADJUST SERIES

AUTO-ADJUST GS22	19, 40, 44
AUTO-ADJUST KT22	14, 36, 40, 44
AUTO-ADJUST KT22 - Bar Height	14, 41, 45
AUTO-ADJUST KX22	10, 23, 40, 44
AUTO-ADJUST KX22 - Bar Height	10, 41, 45
AUTO-ADJUST KX22 - Bar Height w/ Footring	10, 41, 45
AUTO-ADJUST KX2230	11, 40, 44
AUTO-ADJUST KX2230 - Bar Height	11, 41, 45
AUTO-ADJUST KX2230 - Bar Height w/ Footring	11, 41, 45
AUTO-ADJUST KX30	8, 9, 12, 15, 40, 44
AUTO-ADJUST KX30 - Bar Height	12, 41, 45
AUTO-ADJUST KX30 - Bar Height w/ Footring	12, 41, 45
AUTO-ADJUST KX36	13, 40, 44
AUTO-ADJUST KX36 - Bar Height	13, 41, 45
AUTO-ADJUST PT23	21, 40, 44
AUTO-ADJUST PT23 - Bar Height	21, 41, 45
AUTO-ADJUST PX23	15, 20, 40, 44
AUTO-ADJUST PX23 - Bar Height	20, 41, 45
AUTO-ADJUST ST22	24, 40, 44
AUTO-ADJUST ST22 (Black)	24, 40, 44
AUTO-ADJUST ST22 (EP)	23, 24, 40, 44
AUTO-ADJUST ST22 - Flip-Top	25, 40, 44
AUTO-ADJUST ST22 (Black) - Flip-Top	25, 40, 44
AUTO-ADJUST ST22 (EP) - Flip-Top	25, 40, 44
AUTO-ADJUST SX26	22, 23, 36, 40, 44
AUTO-ADJUST SX26 - Bar Height	22, 41, 45
AUTO-ADJUST SX26 (Black)	22, 23, 36, 40, 44
AUTO-ADJUST SX26 (Black) - Bar Height	22, 41, 45
AUTO-ADJUST SX26 (EP)	22, 36, 40, 44
AUTO-ADJUST SX26 (EP) - Bar Height	22, 41, 45
AUTO-ADJUST UR17	16, 40, 44
AUTO-ADJUST UR22	3, 9, 17, 40, 44
AUTO-ADJUST UR22 - Bar Height	
AUTO-ADJUST UR22 - Bar Height w/ Footring	17, 41, 45
AUTO-ADJUST UR30	
AUTO-ADJUST UR30 - Bar Height	
AUTO-ADJUST UR30 - Bar Height w/ Footring	18, 41, 45

EQ TABLE BASES

FLAT [®] KX22 EQ	. 32, 33, 41, 45
FLAT [®] KX2230 EQ	. 33 41, 45
FLAT [®] KX30 EQ	. 33 41, 45
FLAT [®] KX36 EQ	. 33, 41, 45
FLAT [®] KT22 EQ	. 33, 41, 45

HEIGHT-ADJUSTABLE (PNEUMATIC)

AUTO-ADJUST KT22 - Height-Adjustable	29, 42, 46
AUTO-ADJUST KX22 - Height-Adjustable	29, 42, 46
AUTO-ADJUST KX2230 - Height-Adjustable	29, 42, 46
AUTO-ADJUST KX30 - Height-Adjustable	26, 27, 28, 29, 42, 46
AUTO-ADJUST KX36 - Height-Adjustable	29, 42, 46
AUTO-ADJUST UR22 - Height-Adjustable	29, 42, 46
AUTO-ADJUST UR30 - Height-Adjustable	29, 42, 46
Bolt-Down - Height-Adjustable Base	29, 35, 42, 46
Dual Bolt-Down - Height-Adjustable Bases	29, 35, 42, 46

SPECIALIZED TABLE BASES

Bolt-Down	
Bolt-Down - Height-Adjustable Base	
Dual Bolt-Down - Height-Adjustable Bases	
Cantilever 20x36in	
Cantilever 26x26in	
Cantilever 26x36in	
Cantilever 26x42in	
Pin Leg, Dining Height	
Pin Leg, Bar Height	

EQUALIZERS

FLAT [®] Equalizers 1/4in Pack	. 3, 30, 31
FLAT [®] Equalizers 3/8in Pack	. 3, 30, 31
FLAT [®] Equalizers 5/16in Pack	. 3, 30, 31
FLAT [®] Equalizers M6 Pack	. 3, 30, 31
FLAT [®] Equalizers M8 Pack	. 3, 30, 31
FLAT [®] Equalizers M10 Pack	. 3, 30, 31



David DuBois | Tasty Burger, CEO

"It is not often that an innovation comes along and completely eliminates a systemic problem. Every restaurant operator in the world should be using these. The solution is not expensive and does not bog down staff with training."



FLAT Pty Ltd. - Head Office and Engineering Facility

Unit 35, 28 Barcoo Street, Chatswood, Sydney, NSW 2067, Australia **Phone:** +61 (0)2 9692 0035 **Email:** Info@FlatTech.com

FLAT Tech Inc.

1900 E. Golf Road, Suite 950, Schaumburg, IL 60173, United States **Phone:** +1-855-999-3528 **Email:** CustServ@FlatTech.com

FLAT Tech Inc. (Distribution Centre)

409 West 76th Street, Suite B, Davenport, IA 52806, United States **Phone:** +1-855-999-3528 **Email:** CustServ@FlatTech.com

FLAT Technologies Ltd.

Suite C7, Swan House Business Centre, The Park Market Bosworth, Warwickshire, CV13 OLJ, United Kingdom **Phone:** +44 (0)8442479411 **Email:** Info@FlatTech.com



